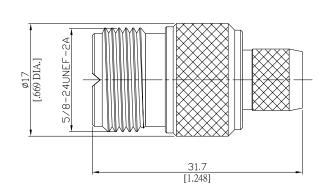
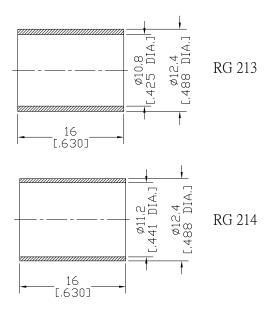


## Technical Data Sheet

## UHF Jack (Female) Cable Connector

# UHF2CN0-G213-214AA/H4





All dimensions are in mm [inch]

Tolerances according to DIN ISO 2768-mH

#### Interface According to

#### Electrical Data

Impedance non-constant
Frequency DC to 300 MHz

- Limitations are possible due to the used cable type and manufacturing method -

#### Mechanical Data

Coupling mechanisms

Centre contact

Cable entry

Screw-lock

Solder or Crimp

Crimp

#### Environmental Data

Temperature range -55 °C to +149 °C RoHS compliant REACH compliant

#### Material And Plating

Connector parts	Material	Plating
Centre contact	Phosphor Bronze	Gold plating(Nickel underplated)
Body	Brass	Copper-Tin-Zinc Alloy
Insulator	PTFF	

#### Suitable Cables

RG-213, RG-214, RG-393

#### Packing

Single or 100

IEC 60169-12

The facts and figures herein are carefully compiled to the best of our	Revil O	Rosnol RF/Microwave Technology	Page
knowledge, but they are intended for general informational purposes only.		www.rosnol.com; info@rosnol.com	O
In the effort to improve our products, we reserve the right to make changes	Date:	Phone: +886-3-463-5095 / Fax:+886-3-463-5952	1 /2
judged to be necessary.	30 /33 /30	N-CAGE Code: SFKKO	1/2

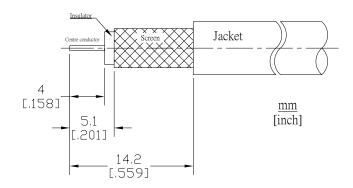


# Technical Data Sheet

## UHF Jack (Female) Cable Connector

# UHF2CN0-G213-214AA/H4

#### Cable Stripping Dimensions



#### Crimp Dimensions [HEX]

Crimp ferrule Centre contact 10.90mm [.429 inch] 2.54mm [.100 inch]